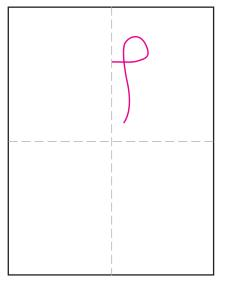
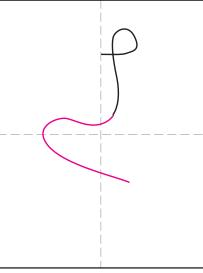
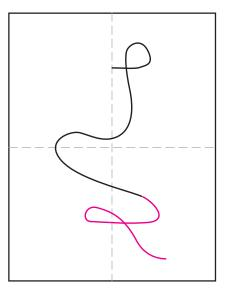
Draw like Paul Klee



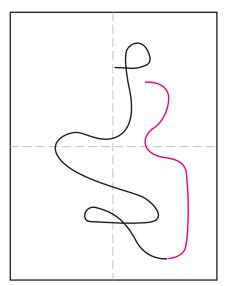
1. Start on center, draw loop for one eye and go down.



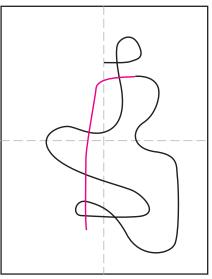
2. Add a curve to the left and go down to the right.

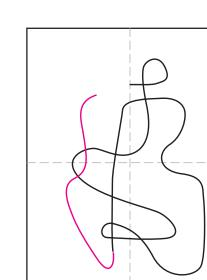


3. Draw to the left, make loop up and down to right.

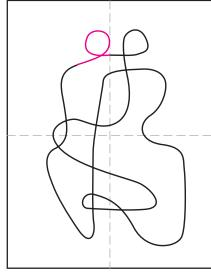


4. Continue the line up, dip to the left, right, then left.

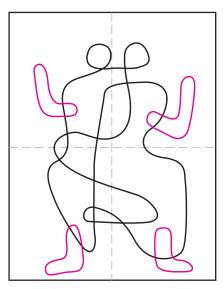




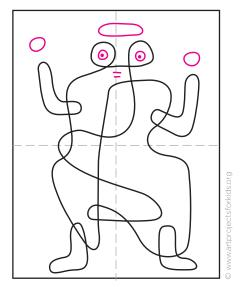
5. Cross over the center, draw down over any other lines. 6. Continue line up, wiggle left and right, head towards eye.



7. Make loop for left eye and end where line began.



8. Draw 4 overlapping "L" shapes for arms and legs.



9. Add eyes, mouth and floating circles for hands and hat.

