

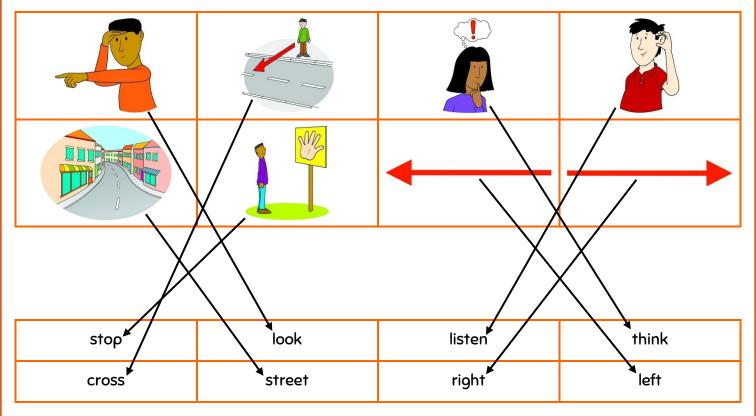
# Learn**English Kids**

### Stop! Look! Listen! Think! - ANSWERS

#### 1. Match them up!

Draw a line to match the picture and the word.





#### 2. Fill it in!

Listen to the song and write the missing words in the sentences.

- a. Stop! Look! Listen! Think!
- b. Look to the right, look to the <u>left</u>.
- c. Look to the <u>right</u> again.
- d. Keep on <u>looking</u> right and left, thinking all the way.
- e. Is it safe to <u>cross</u> the street?
- f. Find a place where you can <u>see</u> up and down the road.

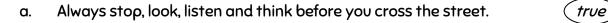
#### www.britishcouncil.org/learnenglishkids



## Learn**English Kids**

#### 3. True or false?

Circle true or false for these sentences.



b. Cross at a zebra crossing or at the green man if possible. *(true)* false

c. Cross where you can walk see up and down the road. true false

d. Look left and right after before you cross the road. true false

e. Look left and right while you are crossing the road. (true) false

f. Listen for the sound of music cars when you cross the road. true false

g. Run Walk across the road. true false


h. Don't use your mobile phone when you cross the road. (true) false

#### 4. Find the words!

Find the words from exercise 1 in the wordsearch below.

ρ

L



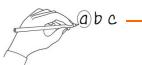
Y

В

L

0

D



false

F

V